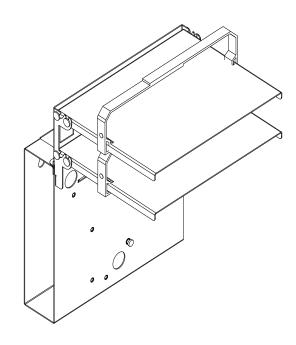


141 Rodeo Drive Edgewood, NY 11717 Toll Free 888.844.4720 www.tiinettech.com

Model ONT-SS FOLDABLE ONT SHELF



Installation Note

Description

- The tii Model ONT-SS is a durable steel bracket type shelf designed to contain the ONT, Modem and battery backup in one convenient location. Velcro straps have been provided to secure all components to the ONT-SHELF. A wire way at the back of the shelf enables routing of cables.
- 2. Shelf is also foldable for ease of transportation.

CAUTION: While installing shelves onto the shelf frame, hold the shelf from opposite side of hinges.

Features

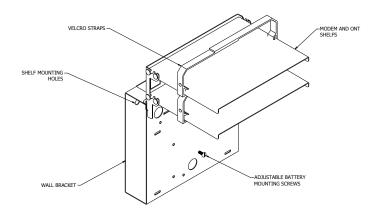


Figure 1

Installation

- Select location and mark hole centers using the ONT-SHELF as a template.
- 2. Secure ONT-SHELF to wall with the appropriate mounting screws. It is recommended the unit be mounted to wooden panel. If this is not available, directly to sheetrock surface using molly bolts/screws.
- Select appropriate hole pattern that matches battery mounting holes. Install mounting screws into applicable battery mounting pattern.
- 4. Make all connections and route cables thru wire way in wall bracket.
- 5. Wrap Velcro straps tightly around components

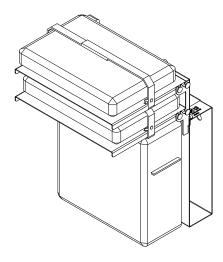


Figure 2